
Monett Tennis 2019-2020



Monett Tennis Handbook

Introduction

Welcome to Monett Tennis 2018-2019.

Coaches

Jason Smith- Head Coach jsmith@monettschools.org School phone # 417-235-7022

Penny Smith- Assistant Coach

psmith@monettschools.org School phone # 417-235-6151

Sign up for texts or email alerts from Coach Smith's

Remind

Girls tennis team- If you have a smartphone, get push notifications.

On your iPhone or Android phone, open your web browser and go to the following link: https://www.remind.com/join/96a62h

Follow the instructions to sign up for Remind. You'll be prompted to download the mobile app. **Boys tennis team-** If you have a smartphone, get push notifications.

On your iPhone or Android phone, open your web browser and go to the following link:

Follow the instructions to sign up for Remind. You'll be prompted to download the mobile app.

Practices

Regular after school practice times- 3:30 p.m to 5:30 p.m.

- Have physicals or copies of physicals on hand the first day of practice—there will be running and match ineligibility for missed practices.
- To meet the MSHSAA required number of practices (14) before the first match, makeup practices may be required.
- Students must have a ride when practice is over. We practice on public courts; if students are present when practice is over, I will assume they are going to play on their own.
- If it is too wet or cold (below 50°) to practice, we will meet at Scott Tech and watch instructional videos and have indoor training.
- If it starts raining when we get to the courts, practice will be suspended and players will need to get rides home.

If you are in doubt about where to go during rainy conditions, email Coach J. Smith at <u>jsmith@monettschools.org</u> or Coach P. Smith at <u>psmith@monettschools.org</u> —do not call our classrooms during the day.

- The coaches will not give players rides to or from practice.
- To view Monett tennis information, visit our webpage on <u>www.monettcubs.org</u>.

Required Equipment

- Players must purchase a team shirt. The cost ranges from \$9.00 to \$15.
- Players must purchase a 1 or 1/2 gallon water jug. The cost ranges from \$5.00 to \$15.00.

Uniforms

- Players will purchase their own shirt, which will be used for the next few years. Players can purchase more than one shirt in a season or purchase another shirt the next year.
- Black skirts and purple tanks will be provided by the school for girls to wear to tennis matches.
- Black shorts will be provided by the school for boys to wear to tennis matches.
- All players are to turn in uniforms within three school days after their last match (these can be turned in anytime during the day if the player's name is on or in a bag with the clothing).
- Turn in uniforms and equipment on time; students will be put on the "Owes List" if not. If items are lost, players will be charged full price for replacements.

Team Rules

- Girls and Boys teams will be limited to 20 players. If the number of players exceeds 20, then split practices may be implemented. Competition for these spots will begin the first week of practice. I will use my discretion to choose players 11 through 20. Younger players will take precedence over first-year, upperclassmen at the same ability level.
- Violations of school student conduct codes will not be tolerated. Lying or being deceitful will not be tolerated either.
- Notify the coaches by email if you cannot attend practice. Unexcused absences (detention, ISS, not notifying coaches, etc.) will result in extra running during practice and possibly the player is ineligible for the next match.
- Students should inform the coaches when they are ill. Illness will affect their play. Failure to inform the coaches of such an illness may result in disciplinary action. Poor play because of illness may result in the team losing a dual, or it may result in a serious health risk to the player.
- Notify the coaches at least a week in advance if a school function will interrupt tennis participation; see the Student Handbook concerning conflicting school functions.
- Players must be grade eligible to compete (see Student Handbook).
- If you miss practice without an acceptable reason, then you may be asked to leave the team.
- If you miss a dual or tournament, then you may be asked to leave the team.
- Changing clothes for practice is not allowed in the parking lot at North Park.

Matches

- It is required that players wear team shirts on match days.
- Home matches generally start at 4:30—be at the courts by 3:45. Weather may force early starts.
- If you miss practice the day <u>before</u> a match for anything other than a *required* school-sponsored function, you will not compete in that match.
- Players will stay when their individual matches are complete to support their teammates.
- We will ride the team bus to and from away matches.
- Maintain good sportsmanship at all times on and off the court; throwing rackets and cursing will not be tolerated—your opponent may be a jerk, but you are not allowed that luxury. I will forfeit your match for these behaviors.
- Be competitive in <u>every</u> match and challenges.

Bus Rules

- No external speakers or bluetooth speakers are allowed on the school bus.
- If you want to listen to music or watch videos on your phone, you must have headphones.
- No singing or loud behavior is allowed on the school bus.
- If you are unable to behave or follow the rules on the bus, then you may not be allowed to stay on the team.

- Food is allowed on the bus if the bus driver allows food. Do not assume the bus driver allows food.
- If phones become a problem, then I will collect them all and give them back once we return to school.

Challenge Matches

- There will be challenge matches most of the season until the MSHSAA deadline.
- Players will challenge up one position each week with odds challenging the first week after the season starts—if a player is absent on a challenge day, they will drop a spot (unless it is a required school function).
- JV will have challenges throughout the season. JV players in the number 7, 8, 9, and 10 positions have been called on in the past to play varsity tennis, so ladder play will be important.

Tournaments

- Bring drinks and snacks.
- Bring sunscreen, extra clothing, hats, towel/blanket, foldable chair.
- Pay attention to tournament director for match time and court number.
- Report all scores to tournament director (win or lose).
- Check tournament bracket frequently.

Lettering

- Play in at least 7 varsity matches.
- Finish the season with playing districts.
- Follow the Monett school handbook requirements for athletes.

Content Suggestions for Tennis Bag

- Sunscreen
- Hat
- Sunglasses
- Snacks
- Towel
- Extra Socks or Clothing
- Extra Racquet Grip or Rosin Bag
- Tennis balls
- Extra Racquet
- Earbuds or Headphones
- Hat and Gloves (if cold)

Snacks

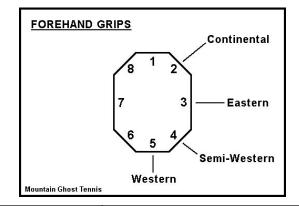
• We will have a parent snack sign-up rotation.

Keys to Success


- Practice
- Work on Fundamentals (watch Youtube videos)
- Work on Footwork Drills or Run Outside of Practice
- Be Positive
- Have a Short-Term Memory Regarding Bad Shots
- Try New Things When Nothing is Working
- Do Not Quit
- Practice Offseason
- Join USTA (United States Tennis Association) for tournament and match experience

Tennis Supplies Price List (These items and services are available if you would like to buy them from Coach)

- Racquet overgrip \$1.50 each, replacement grip \$5.00-\$10.00
- Restring tennis racquet (includes string) \$5.00. Price may increase depending on the cost of string.
- Vibration dampener \$1.00
- Water jug ½ gallon \$5.00



Type of grip	Type of shot used for
Continental	Serves, volleys, overheads, slices, and
	defensive shot
Eastern Forehand	Learning how to hit a forehand
Semi-Western Forehand	Forehand
Western Forehand	Forehand
Eastern Backhand	Backhands, Kickserve
Extreme Eastern/Semi-Western Backhand	Backhand
Two-Handed Backhand	Backhand



The grip used most will be the Continental grip. This grip is used for volleys, serves, overheads, and backhands (two handed).

The grip used most for forehands is the Eastern grip.

Beginner's Guide to the Basics of Tennis

Scoring Points add up to a Game.(JV usually plays 6 games per match, Varsity, 8)Games add up to a Set.(Currently the only time we play sets are at Regionals and State)Sets add up to a Match.

Depending on the setup of a tournament - bracket, round robin, crossover etc.....The girls will typically get 3-4 matches per tournament.

Game Scoring

Game scoring is the most confusing but simple. The first person to win 4 points wins the game. If you tie at 4 you must win by 2, no matter how long it takes. The terminology for tennis game scoring goes like this: Point 0 is called Love. Point 1 is called 15. Point 2 is called 30. Point 3 is called 40. Point 4 a game is over UNLESS it is tied, Tied games are called Deuce. Winning by one is called Ad.

When serving, it's your job to be calling the score. You say your score first. You get two serve attempts for every point (i.e. Ball 1, Ball 2)

Some game score examples are: Love-40, server is losing. 30-15, server is winning. Deuce or tied at 40-40 When you get to Deuce, you often play with ads.... ad in, or ad out, depending on who wins the point.

I am serving, the score is tied at deuce. The point gets played and I win the point. Because I won the point and am calling the score, I now announce Ad-in. Had I lost the point, I would have said Ad-out. The next point gets played out, and I win the point again. Since I had Ad-in, the game is now over (I won 2 consecutive points). If I had Ad-out and won the point, it would have gone back to Deuce and continued in the same manner. Someone has to win the game by 2.

Set Scoring

Set scoring is the first person to win 6 (or 8 in Varsity) games wins the set. Again, the only time we play multiple sets is going to be at Regional/State competition. Usually the girls just play 1 set of 6 or 8 games. You either have to win by 2, or there will be a tiebreaker played depending on the setup decided by the tournament director. Tiebreaker scoring is an entirely different animal that we will cover once we have mastered the regular method.

Tiebreaker Scoring

The first player to reach seven points wins the tie-break and the set. But if the score reaches six-points-all, the winner is the first player to win two points in a row. The player whose turn it was to serve in the set serves the first point of the tie-break.

Scoring Variations

No-Ad scoring when tied at deuce, the next person to win a point wins the game.

Tennis Vocabulary

The following is a list of tennis terminology that is commonly used;

Ad In - Game point for server.	Ad Out - Game point for receiver.
Deuce - Tie game score 40-40.	Receiver - Hits the ball second.
Server - Hits the ball first.	Double Fault - two missed serves which awards the opponent the point

THE ROLE OF A TENNIS SPECTATOR

Being a tennis spectator is not like any other sport. You are expected to abide by the following sportsmanship guidelines. If you do not follow these guidelines you put the tournament officials and your team coach in an uncomfortable situation.

1. Do not clap or cheer an opponent's unforced error. If you do not understand the difference between an unforced error and a good shot by your player (Do not cheer). We do not want a match to become a matter of which crowd can cheer the loudest. This is very distracting to the players.

2. You cannot, in any way, assist the players with the match (scoring, line calls, rules, etc.).

3. Realize that you are watching the match from angles that differ from the players'. Line calls are very different to make as a tennis player. It is easy to criticize a player for making a bad call when you are standing still watching. These players are forced to officiate their own matches which almost always results in the player giving their opponent many calls that will go against them.

4. Good Sportsmanship means respecting the abilities of all players involved. It means giving credit to both sides – win or lose.

Summer Camps

Monett High School will host a tennis camp during the summer (dates: TBA). Varsity and Junior Varsity players are expected to attend the high school camp.

Visit the team's website at www.monettcubs.org